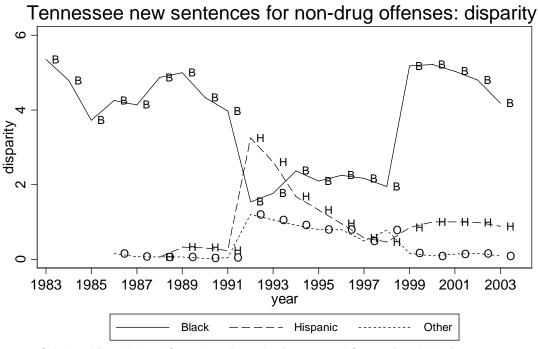
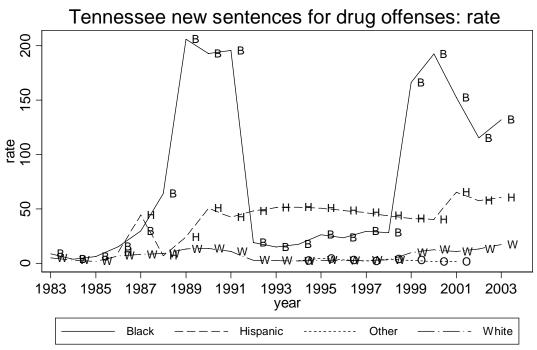


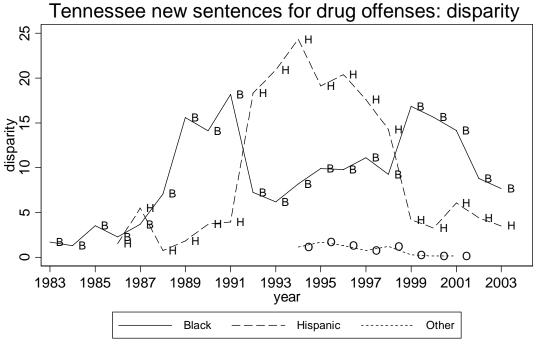
Calculated from National Corrections Reporting Program and Census Population Data Prison Admissions per 100,000 population over age 14



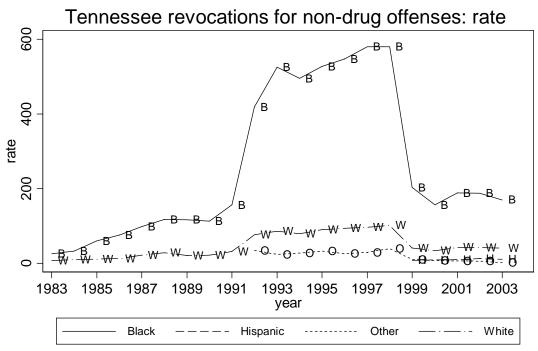
Calculated from National Corrections Reporting Program and Census Population Data Ratio of Minority Rate to White Rate (Disparity Ratio)



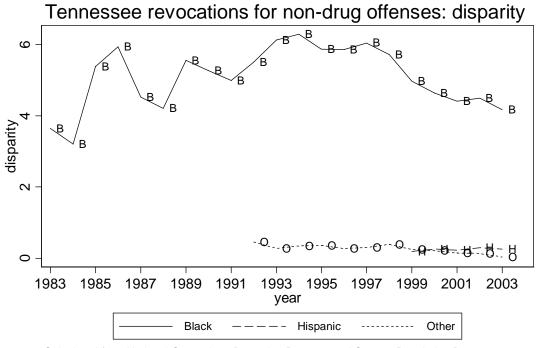
Calculated from National Corrections Reporting Program and Census Population Data Prison Admissions per 100,000 population over age 14



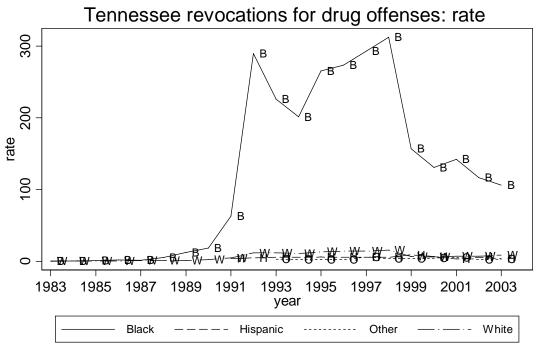
Calculated from National Corrections Reporting Program and Census Population Data Ratio of Minority Rate to White Rate (Disparity Ratio)



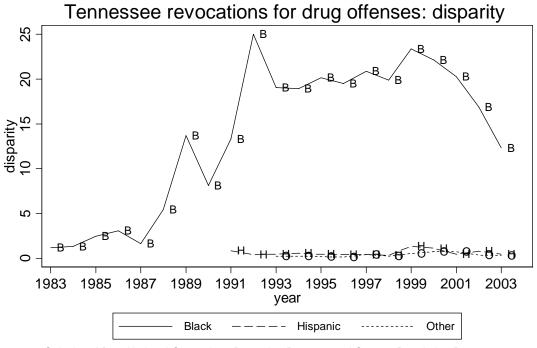
Calculated from National Corrections Reporting Program and Census Population Data Prison Admissions per 100,000 population over age 14



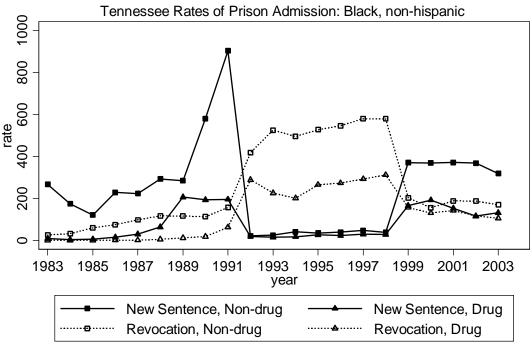
Calculated from National Corrections Reporting Program and Census Population Data Ratio of Minority Rate to White Rate (Disparity Ratio)



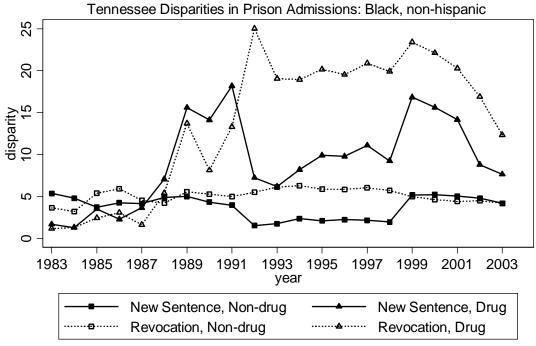
Calculated from National Corrections Reporting Program and Census Population Data Prison Admissions per 100,000 population over age 14



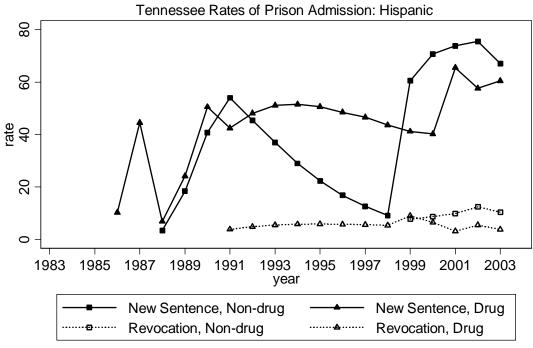
Calculated from National Corrections Reporting Program and Census Population Data Ratio of Minority Rate to White Rate (Disparity Ratio)

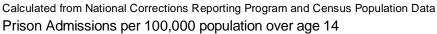


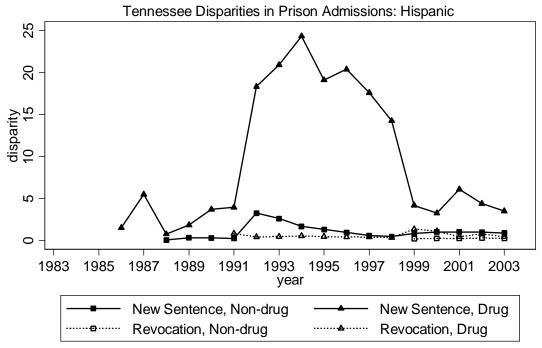
Calculated from National Corrections Reporting Program and Census Population Data Prison Admissions per 100,000 population over age 14



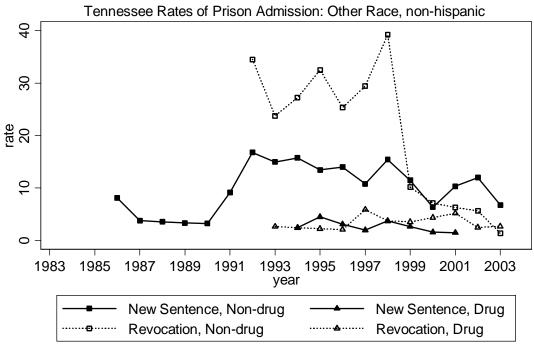
Calculated from National Corrections Reporting Program and Census Population Data Ratio Minority Rate to White Rate (Disparity Ratio)

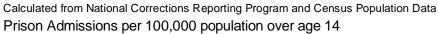


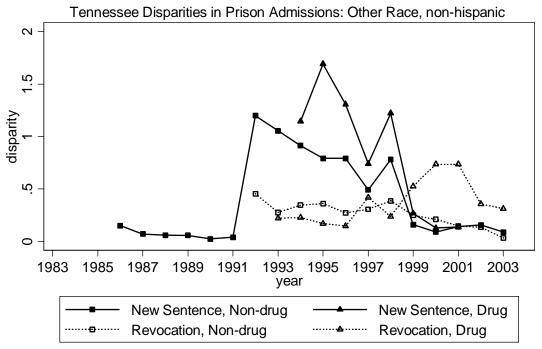




Calculated from National Corrections Reporting Program and Census Population Data Ratio Minority Rate to White Rate (Disparity Ratio)







Calculated from National Corrections Reporting Program and Census Population Data Ratio Minority Rate to White Rate (Disparity Ratio)

